
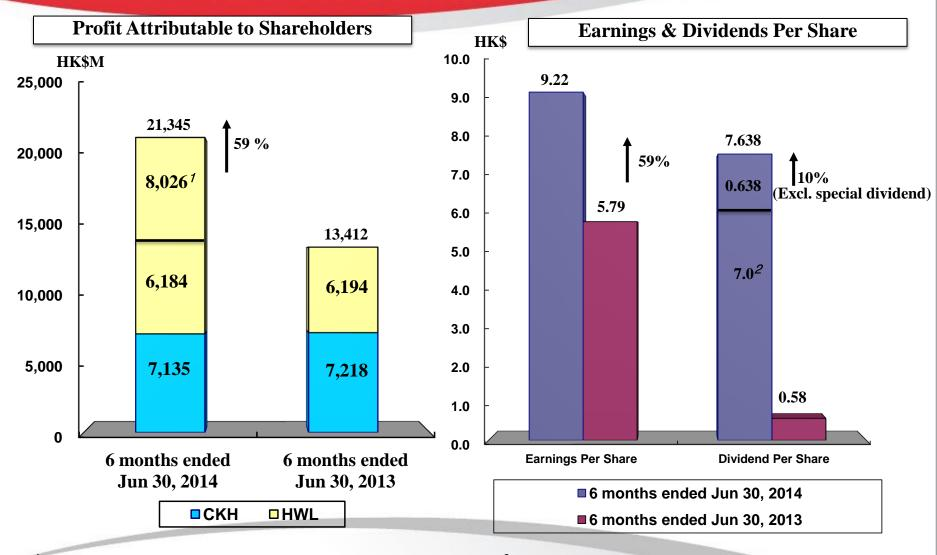
2014 Interim Results Presentation July 31, 2014





2014 Interim Results



Share of Associate's gain on separate Listing of HKE business



² Special Dividend on separate Listing of HKE business

Turnover by Geographical Locations

As at Jun 30, 2014 in HK\$M

Property Sales
Subsidiaries
Share of Joint Ventures
Property Rental
Hotels & Services Suites
Property & Project Management

	Hong	Kong	The Ma	ainland	Singa	apore	То	tal	Change
	<u>2014</u>	<u>2013</u>	<u>2014</u>	<u>2013</u>	<u>2014</u>	<u>2013</u>	<u>2014</u>	<u>2013</u>	
	9,539	4,620	-	849	-	-	9,539	5,469	
	-	75	2,966	5,828	15	953	2,981	6,856	
	9,539	4,695	2,966	6,677	15	953	12,520	12,325	+ 2%
	943	1,002	-	-	-	-	943	1,002	- 6%
	1,027	1,100	46	46	-	-	1,073	1,146	- 6%
,	148	106	63	73	-	-	211	179	+ 18%
	11,657	6,903	3,075	6,796	15	953	14,747	14,652	+ 1%
	79%	47%	21%	46%	0%	7%	100%	100%	

Property Sales by Geographical Locations

As at Jun 30, 2014 by Saleable GFA sq ft '000

Property Sales (salaeable GFA)

Subsidiaries

Share of Joint Ventures

Hong Kong		The Mainland		Singapore		То	otal	
2014	2013	2014	2013	2014	2013	2014	2013	
sq ft '000								
773	778	-	354	-	-	773	1,132	
-	11	1,676	3,362	1	64	1,677	3,437	
773	789	1,676	3,716	1	64	2,450	4,569	
32%	17%	68%	82%	0%	1%	100%	100%	

Change

%

-46%

Profit Contribution by Operating Activities

	2014	2013	Cha
	Jan - Jun	Jan - Jun	
		Restated	
	HK\$M	HK\$M	%
Property Sales	4,673	3,831	+22
Property Rental	1,015	1,063	- 5
Hotels and Serviced Suites	598	619	- 3
Property and Project Management	99	87	+ 14
	6,385	5,600	+ 14
Infrastructure Business	908	730	+ 24
	7,293	6,330	+ 15
Investment and Finance	987	1,351	
Interest and Other Finance Costs	(190)	(134)	
Increase/Decrease in Fair Value of Investment Properties			
Subsidiaries	560	1,773	
Jointly Controlled Entities	(41)	43	
Others	60	65	
Taxation			
Company and Subsidiaries	(852)	(561)	
Joint Ventures	(502)	(1,337)	
Profit Attributable to Non-Controlling Interests & Holders of Perpetual Securities	(246)	(375)	
-	7,069	7,155	- 1
Share of Net Profit of Listed Associates			
Hutchison Whampoa Limited			
Net Profit (Excl. Share of Associate's Exceptional Gain)	6,184	6,194	-
Share of Associate's Gain on Separate Listing of HKE Business			
	8,026	-	N/
CK Life Sciences Int'l., (Holdings) Inc.	66	63	
Profit Attributable to Shareholders of the Company	21,345	13,412	+ 59
5			>

Profit Contribution by Operating Activities

	<u>2014</u>	<u>2013</u>	Change	
	Jan - Jun	Jan - Jun		
	HK\$M	HK\$M	%	
		Restated		
Profit before Investment Property Revaluation	6,605	5,411	+ 22 %	
Investment Property Revaluation (Net of Tax)	530	1,807	- 71 %	
Profit before Share of Results of Hutchison	7,135	7,218	- 1 %	
Share of Results of Hutchison				
Net Profit (Excl. Share of Associate's Exceptional Gain)	6,184	6,194	-	
Share of Associate's Gain on Separate Listing of HKE Business	8,026	-	N/A	
Profit Attributable to Shareholders of the Company	21,345	13,412	+ 59 %	

Gearing Ratio (as at Jun 30, 2014)

Group Consolidated Debt

• HK\$39.6 billion

Net Total Capital

• HK\$397.3 billion

Cash

• HK\$33.1 billion

Net Debt to Net Total Capital

• 1.6%

Average borrowing cost was 1.64%

HK\$5.8B of unutilized committed bank facilities available



Loan Maturity (as at Jun 30, 2014)

		Bank and Other Loan Borrowings					
Group	Bank Loan	Retail Bond	Other Note	Other Loan	Total	Securities	
Maturity	HK\$M	HK\$M	HK\$M	HK\$M	HK\$M	HK\$M	
Due within 2014	-	-	-	-	-		
Due within 2015	13,630	500	5,274	250	19,654		
Due within 2016	4,300	150	1,826	50	6,326		
Due within 2017	5,750	-	-	-	5,750		
Due within 2018	3,082	500	1,989	300	5,871		
Beyond 2018	-	-	2,000	-	2,000	8,874	
Total	26,762	1,150	11,089	600	39,601	8,874	

Corporate Guarantees Provided (Jun 30, 2014)

Several guarantee of loan drawn by JV

HK\$981M

Several guarantee of loan drawn by Investee Company

HK\$424M



Landbank Summary

As at Jun 30, 2014 CK Group has over 209.2 million square feet of high quality landbank around the globe

> In China 165.2 Million sq.ft

Hong Kong 37.9 Million sq.ft.

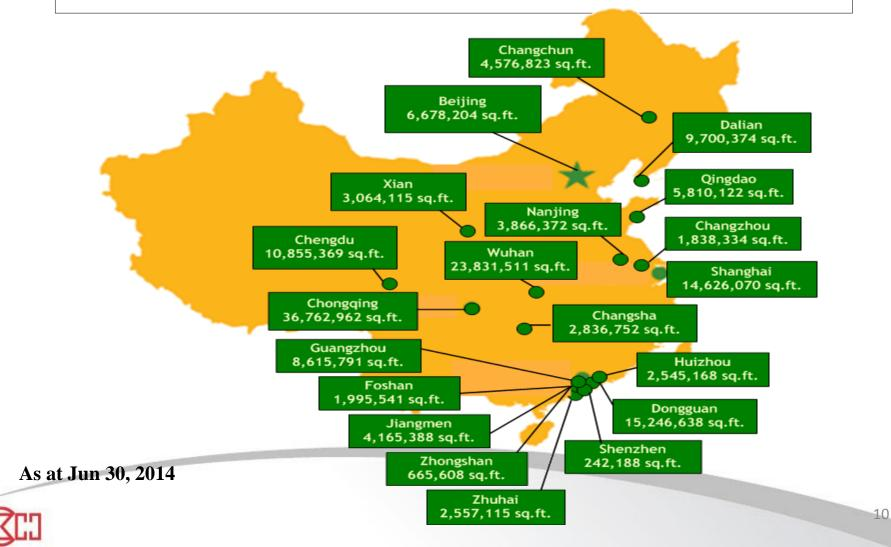
Overseas 6.1 Million sq.ft.





China

With 41 projects in 20 cities, landbank under development has reached 160,480,400 sq.ft.



Thank You

